

A & F WOOD PRODUCTS, INC.

5665 Sterling Drive Howell, MI 48843 Phone: 517.545.5811 Fax: 517.545.5633 Toll Free: 800.367.3293 www.afwood.com

Converging Door Kit/Mullion Connector Instructions

For Joining two #1750 Buil-Up Pockets or two #2000 Series K.D. Pocket Door Frames



Step 1:

Prepare Rough Opening:

• Built-Up: 4 x Door + 2"

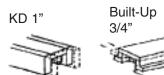
Sample: 30'' Door x 4 + 2'' = 122''

• K.D.: 4 x Door + 1/4"

Sample: 30'' Door x 4 + 1/4'' = 120 1/4''

Step 2:

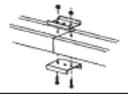
- Built-Up: Cut 3/4" off opening end of header assembly, cut ends square to keep header straight.
- K.D.: Cut 1" off opening end of header assembly, cut ends square to keep header straight.



Step 3:

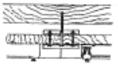
Butt cut ends together and fasten using brackets in this kit as illustrated. Drill 1/4" holes for the 2 machine bolts and one in the center for lag screw.





Step 4:

Hang combined assembly and fasten to rough header with center lag screw. Adjust to level.



Step 5:

Install center stop bumper into ends of track. Final adjust after doors are in place.



Step 6:

Continue to install doors per instructions with Pocket door Frame.