

# Code Compliance Research Report CCRR-0177

Issue Date: 04-11-2012 Revision Date: 04-27-2018 Renewal Date: 04-18-2019

# DIVISION: 06 00 00 – WOOD, PLASTIC, AND COMPOSITES Section: 06 53 00 – Plastic Decking

## **REPORT HOLDER:**

TAMKO Building Products, Inc. 220 West 4th Street Joplin, Missouri 64801 (800) 641-4691 www.tamko.com

### **REPORT SUBJECT:**

EverGrain<sup>®</sup> Decking – 1x6 and 2x6

### **1.0 SCOPE OF EVALUATION**

**1.1** This Research Report addresses compliance with the following Codes:

- 2018, 2015, 2012 International Building Code® (IBC)
- 2018, 2015, 2012 International Residential Code® (IRC)

**1.2** *EverGrain*<sup>®</sup> Decking has been evaluated for the following properties (see Table 1):

- Structural Performance
- Durability
- Surface Burning
- Decay Resistance
- Termite Resistance

**1.3** *EverGrain*<sup>®</sup> Decking has been evaluated for the following uses (see Table 1):

- *EverGrain*<sup>®</sup> boards are intended for use as a walking surface on exterior decks, balconies, porches, and walkways, including stairs as described further herein.
- The deck boards identified in this report may be used in One- and Two-Family Dwellings regulated by the IRC and other construction types regulated by the IBC in accordance with IBC Section 1406.3 as follows:

<u>Construction Type IIB, IIIB & VB</u> per IBC §1406.3 and Table 601 (No fire resistance rating required for floors) <u>Construction Type IIIA, IV & VA</u> per IBC §1406.3, Exception 3 (Sprinkler protection required)

### 2.0 STATEMENT OF COMPLIANCE

*EverGrain*<sup>®</sup> Decking complies with the Codes listed in Section 1.1, for the properties stated in Section 1.2 and uses stated in Section 1.3, when installed as described in this report, including the Conditions of Use stated in Section 6.

### 3.0 DESCRIPTION

**3.1** EverGrain<sup>®</sup> boards are a compression molded composite material comprised of part wood fiber and part plastic in the following colors: Redwood, Cedar, Weathered Wood, Cape Cod Grey, and Forest Green.

**3.2** EverGrain<sup>®</sup> 1x6 board is produced in both solid and grooved rectangular profiles and is a nominal 1 inch thick and 5.5 inches wide. The 2x6 board is produced in a solid rectangular profile and is a nominal 1.4" inches thick and 5.5 inches wide. See Figure 1 and Figure 2.

**3.3** Walking Surface – All *EverGrain*<sup>®</sup> boards use an embossed simulated wood-grain pattern on the walking surface.

#### 4.0 PERFORMANCE CHARACTERISTICS

**4.1** The *EverGrain*<sup>®</sup> 1x6 and *EverGrain*<sup>®</sup> 2x6 boards are rated for the uniform live loads and snow loads as identified in Table 1.

**4.2** Both the *EverGrain*<sup>®</sup> 1x6 and 2x6 boards may be used as stair treads when installed in a minimum two-span condition and are rated for the code-prescribed concentrated load equal to 300 lb. when installed with a maximum span as shown in Table 1.

**4.3** *EverGrain*<sup>®</sup> boards have wind uplift resistance ratings as determined by the fastening method. See Table 2.







**4.4** Composite materials used have a flame spread index not exceeding 200 when tested in accordance with ASTM E 84.

**4.5** Materials used are deemed equivalent to preservative treated or naturally durable wood for resistance to weathering effects, attack from Formosan termites, and fungus decay.

**4.6** Structural performance has been demonstrated for a temperature range from -20°F to 125°F for live load and - 20°F to 70°F for snow load.

### 5.0 INSTALLATION

*EverGrain*<sup>®</sup> Decking must be installed in accordance with the manufacturer's published installation instructions, the applicable Code, and this Research Report. A copy of the manufacturer's instructions must be available on the jobsite during installation.

**5.1** EverGrain<sup>®</sup> 1x6 solid boards are face-fastened with two #10 x 2-1/2'' TrapEase<sup>®</sup> composite deck screws at each support. Minimum edge distance for fasteners is 1.0 inch from the board edge, and minimum end distance for fasteners is 0.75 inch from the end of each board. See Table 1 and Table 2.

**5.2** EverGrain<sup>®</sup> 1x6 grooved boards are secured at each joist with the hidden fasteners as specified in Table 2. The first and last *EverGrain*<sup>®</sup> grooved deck boards are face fastened using fasteners as identified in Table 2 for the equivalent solid deck board. Fasteners must be spaced so that no part of the fastener is within 1.375 inches from the board edge, and at least 0.75 inch from the end of each board.

**5.3** EverGrain<sup>®</sup> 2x6 solid boards are fastened with two #10 x 3" TrapEase<sup>®</sup> composite deck screws at each support. Minimum edge distance for fasteners is 1.0 inch from the board edge, and minimum end distance for fasteners is 0.75 inch from the end of each board. See Table 1 and Table 2.

**5.4** EverGrain<sup> $\circ$ </sup> 1x6 and 2x6 solid boards may be installed with the EG 1-2-3 hidden fastener system. The EG 1-2-3 hidden fastener is comprised of a painted metal clip

attached to the bottom surface of the deck board which is then attached to the joist. See Table 1 and Table 2.

#### 6.0 CONDITIONS OF USE

**6.1** Installation must comply with this Research Report, the manufacturer's published installation instructions, and the applicable Code. In the event of a conflict, this report governs.

**6.2** The EverGrain<sup>®</sup> board applications identified in this report are deemed to comply with the intent of the provisions of the referenced building codes are subject to the following conditions.

**6.3** Boards placed at an angle other than 90 degrees to the supporting joist will require support framing at a reduced spacing such that the span of the deck board does not exceed 17 inches for *EverGrain*<sup>®</sup> 1x6 boards and 24 inches for *EverGrain*<sup>®</sup> 2x6 boards.

**6.4** The wind uplift resistance rating recognized in this report is based on attachment to treated Southern Pine framing (specific gravity, G=0.55). Installation on wood framing with a lesser specific gravity may result in a lower wind uplift rating.

**6.5** Where required by the building official, engineering calculations and details shall be provided. The calculations shall verify that the anchorage complies with the building code for the type of framing and condition of the supporting construction.

**6.6** Compatibility of the supporting construction materials with all fasteners is subject to approval by the code official.

**6.7** Only those types of fasteners and fastening methods described in this report have been evaluated for the installation of the *EverGrain*<sup>®</sup> boards; other methods of attachment are outside the scope of this report.

**6.8** *EverGrain*<sup>®</sup> Decking is manufactured under a quality control program with inspections by PFS Corporation.

## 7.0 SUPPORTING EVIDENCE

7.1 Manufacturer's drawings and installation instructions.



545 E. Algonquin Road • Arlington Heights • Illinois • 60005 intertek.com/building





**7.2** Reports of testing and engineering demonstrating compliance with ICC-ES AC174, Acceptance Criteria for Deck Board Span Ratings and Guardrail Systems (Guards and Handrails), Revised December 2014 and ASTM D 7032-10a.

**7.3** Engineering calculations for snow load analysis by licensed Professional Engineer.

**7.4** Documentation of an approved quality control system for the manufacturing of products recognize in this report.

### 8.0 IDENTIFICATION

*EverGrain*<sup>®</sup> Decking is/are identified with the manufacturer's name (TAMKO Building Products, Inc.), address and telephone number, the product name (*EverGrain*<sup>®</sup> Decking), the statement "ASTM D 7032 compliant. See CCRR-0177 at <u>https://bpdirectory.intertek.com</u> for uses and performance levels.", the Intertek Mark as shown below, with the Code Compliance Research Report number (CCRR-0177).



#### 9.0 OTHER CODES

This section is not applicable.

## **10.0 CODE COMPLIANCE RESEARCH REPORT USE**

**10.1** Approval of building products and/or materials can only be granted by a building official having legal authority in the specific jurisdiction where approval is sought.

**10.2** Code Compliance Research Reports shall not be used in any manner that implies an endorsement of the product by Intertek.

**10.3** Reference to the <u>https://bpdirectory.intertek.com</u> is recommended to ascertain the current version and status of this report.

This Code Compliance Research Report ("Report") is for the exclusive use of Intertek's Client and is provided pursuant to the agreement between Intertek and its Client. Intertek's responsibility and liability are limited to the terms and conditions of the agreement. Intertek assumes no liability to any party, other than to the Client in accordance with the agreement, for any loss, expense or damage occasioned by the use of this Report. Only the Client is authorized to permit copying or distribution of this Report and then only in its entirety, and the Client shall not use the Report in a misleading manner. Client further agrees and understands that reliance upon the Report is limited to the representations made therein. The Report is not an endorsement or recommendation for use of the subject and/or product described herein. This Report is not the Intertek Listing Report covering the subject product and utilized for Intertek Certification and this Report does not represent authorization for the use of any Intertek certification marks. Any use of the Intertek name or one of its marks for the sale or advertisement of the tested material, product or service must first be approved in writing by Intertek.



545 E. Algonquin Road • Arlington Heights • Illinois • 60005 <u>intertek.com/building</u>



# TABLE 1 – SPAN / LOAD RATINGS AND STAIR TREAD SUPPORT SPACING

|                                    | Span / Load Ratings                     |  |          | Stair Tread                            |
|------------------------------------|---|--|----------|--|
| <i>EverGrain<sup>®</sup></i> Board | Live Load<br>(in / lb/ft <sup>2</sup> ) | Snow Load <sup>(1)</sup><br>(in / lb/ft <sup>2</sup> ) |          | Support Spacing <sup>(2)</sup><br>(in) |
|                                    | 17 / 100                                | 17 / 250   | 14 / 350 | 12                                     |
| 1x6 Solid                          | 12 / 296                                | 17/250   | 14/550   | 12                                     |
| 1x6 Grooved                        | 17 / 100                                | 17 / 250   | 14 / 350 | N/A                                    |
| 2x6                                | 24 / 100                                | 24 / 250   | 20 / 350 | 16                                     |

<sup>(1)</sup> The maximum allowable loads indicated include applicable end use factors. No additional adjustments should be taken. <sup>(2)</sup> Continuous two-span installation.

| <i>EverGrain</i> ®<br>Board | Support<br>Spacing (in) | Fastener <sup>(1)</sup>                                 | Uplift Resistance<br>(lb/ft <sup>2</sup> ) |
|-----------------------------|-------------------------|---|--|
| 1x6 Grooved                 | 16                      | Tiger-Claw TC-G Hidden Fastener System                  | 145  |
|                             |                         | EverClip Hidden Fastener                                | 326  |
| 1x6 Solid                   | 16                      | #10 x 2-1/2" TrapEase <sup>®</sup> Composite Deck Screw | 455  |
|                             |                         | EG 1-2-3 Hidden Fastener System                         | 117  |
| 2x6                         | 24                      | #10 x 3" TrapEase <sup>®</sup> Composite Deck Screw     | 322  |
|                             |                         | EG 1-2-3 Hidden Fastener System                         | 94   |

#### **TABLE 2 – UPLIFT RESISTANCE RATING**

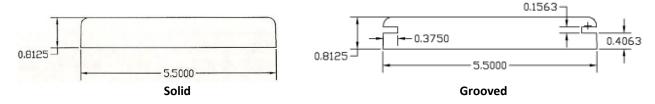
<sup>(1)</sup>As described in Table 3 below.







| Generic Fastener<br>Description                            | Uses   | Detailed Fastener Description  |  |
|--|--|--|--|
| #10 x 2-1/2" TrapEase <sup>®</sup><br>Composite Deck Screw | Face fastening for 1x6<br>(see Section 5.1)                          | 11 TPI with a 0.75 in length of reverse pitch, 2.51 in overall length, 0.190 in major dia., 0.145 in shank dia., 0.315 in head dia., square drive trim head, type A point  |  |
| #10 x 3" TrapEase <sup>®</sup><br>Composite Deck Screw     | Face fastening for 2x6<br>(see Section 5.2)                          | 11 TPI with a 0.80 in length of reverse pitch, 2.98 in overall length, 0.190 in major dia., 0.145 in shank dia., 0.315 in head dia., square drive trim head, type A point  |  |
| EG 1-2-3<br>(Figure 3)                                     | Hidden Fastening Clips for<br>solid deck boards<br>(see Section 5.4) | <ul> <li>Painted metal clip</li> <li>attached to joist with one #6 x 1-1/2 in. screw, 12 TPI with an 1.47 in overall length, 0.145 in major dia., 0.088 in shank dia., 0.261 in head dia., square drive trim head, Type 17 point</li> <li>attached to underside of deck board with one #6 x 3/4" screw, 12 TPI, 0.73 in overall length, 0.145 in major dia., 0.088 in shank dia., 0.261 in head dia., square drive trim head, Type 17 point</li> </ul> |  |
| TigerClaw TC-G Hidden<br>Fastener System<br>(Figure 4)     | Hidden Fastening Clips for<br>1x6 grooved deck boards                |  |  |
| EverClip Hidden<br>Fastener<br>(Figure 5)                  | Hidden Fastening Clips for<br>1x6 grooved deck boards                | Clips are attached to joists with one #10 x 2-1/2" deck screw (8 TPI, 0.179 in. major dia., 0.126 in. shank dia., 0.323 in. head dia., Philips drive, trim head, Type A point)   |  |












FIGURE 2 – EVERGRAIN<sup>®</sup> 2X6 BOARD



EG 1-2-3 Hidden Fastener System with Fasteners



Hidden Fastener Installation to Bottom Surface of Board



Hidden Fastener Installation to Joist

FIGURE 3 – EG 1-2-3 HIDDEN FASTENER SYSTEM





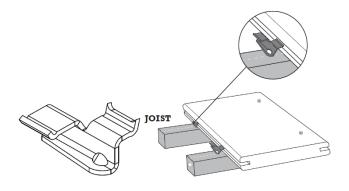


FIGURE 4 – FASTENMASTER TC-G CLIPS



FIGURE 5 – EVERCLIP HIDDEN FASTENER SYSTEM



