


# Steel Overlay





Simple yet brilliant — our Steel Overlay is sure to be a showstopper. The refined style of the Steel Overlay will be the envy of the neighborhood for years to come. This door leaves some of the Flush Panel steel visible while accenting the door with a Smart Trim® overlay design. With multiple overlay options, endless design choices, and even personal customization, there are countless possibilities to distinguish your door from the rest.

Choose Midland's Overlays to make your vision a reality.

# The Art & Science of Your Steel Overlay Door

Our ThermoSteel™ Overlays leave the creativity in your hands. Choose from 20 different Midland designs, or, for ultimate customization, design your own. We offer nine underlay door colors and six overlay color options, or request your door to be primed for you to paint the color of your choice.

#### CHOOSE YOUR UNDERLAY AND OVERLAY COLORS





#### Consult your Midland dealer for custom color options.

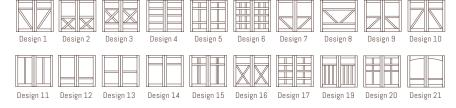
\*Directional Dark Oak, Directional Light Oak, and Rosewood available in underlay colors only. All doors come primed, painted and finished. Due to the printing process, the colors in this brochure may not be exact; contact your Midland dealer for accurate colors.

## PICK A WINDOW DESIGN




For window placement contact your Midland dealer.

### PICK AN OVERLAY DESIGN



For custom designs, contact your Midland dealer

# SELECT YOUR HARDWARE



#### THERMOSTEEL™ INSULATION

Foam/Insulate	Polystyrene
R-Value	9.25
Thickness	2 inches
Exterior Steel	25 gauge
Interior Steel	25 gauge



For full warranty details contact your Midland dealer.



www.midlandgaragedoor.com