QuickRail® Bracket Kits 45° and Column Adapters

Figure 1

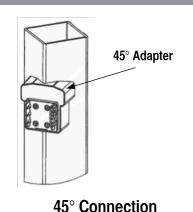
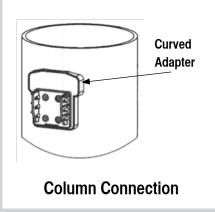


Figure 2



Before You Begin: Important Information

· 45 degree and column adapters should only be used for applications that are no more than 30" above ground.

Installation

A 45 degree or column connection can be achieved by attaching a mounting bracket to the proper adapter (Figures 1 & 2).

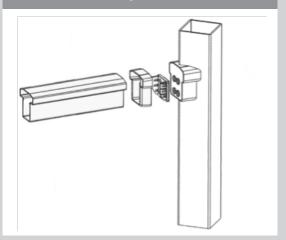
For the 45 degree connection, the rails will have to be trimmed an extra 5/16" on each end where an adapter is being used.

For the column connection, the rails will have to be trimmed an extra 1/4" on each end where an adapter is being used.

After trimming the rails, the same procedure for installing the straight bracket should then be followed (Figure 3).

Note: 2" screws are provided to replace the 1 1/2" screws supplied with the straight bracket kits.

Figure 3



Tools Required







Screwdriver









Level

Personal Protective Equipment

Warranty Information

For complete warranty details and exclusions, visit the Product Support section at www.fypon.com.



