



Safety, Convenience, Quality

The Hörmann Taurus 4250 stands out from the rest, with premium quality craftsmanship, highly effective insulation, and Hörmann's exclusive standard safety features. The virtually no-maintenance Taurus 4250 comes with superior polyurethane insulation that gives your door an **R-Value of 16.1** Choose from a range of options to complement the beauty and value of your home.

Deep tongue and groove section joint contribute to the door's **excellent strength**. Intermediate seals prevent air infiltration, which enhances the **insulation** properties.

Environmentally friendly **polyurethane foam core** is enclosed by **25 gauge galvanized steel** on the inside and outside. This provides maximum insulation for substantial energy savings and ultimate panel stability for exceptionally quiet door operation.

Well defined panel embossments, easy to clean woodgrain texture, galvanized and **finish painted steel** provide years of trouble-free performance and beauty.

The bottom weather seal **keeps** out wind, rain, debris and other elements for added energy savings.

Hörmann Exclusive

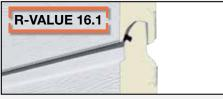
FingerGuard[™] Pinch Resistant



The FingerGuard $^{\rm TM}$ section joint and hinges provide airtight seal and prevent finger injuries inside and outside.



Energy Saving Polyurethane Insulation



Hörmann's environment-friendly 100% CFC & HCFC free injected polyurethane core provides the best possible insulation for maximum energy efficiency.

Choose your own design

	Ĩ	Г		Г	-	Г	T
1	1	-	T	Ē	1	Γ	1
	-	-	-	100		1	
-							_
	I			1			

E.		ET.
	[
T.		

Traditional with Standard windows



with Aluminum full-view windows

Flush with Stainless steel accent windows

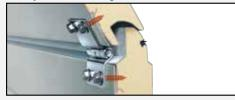
Ranch

Extreme Package Available with..

- Commercial grade hardware & roller holders
- 3" heavy duty struts & extended cycle spring
- Limited lifetime warranty on sections, hardware and springs

Windload Certified to Minimum 90 MPH Ask your dealer for details

Firmly Screwed Hinges



Taurus 4250 series door hinges are firmly screwed through 4 layers of steel for reliable operation and long lasting service life of your garage door.

Choose the color which best suits your home



Color achieved in Ribbed and Flush Designs by utilizing Hörmann Galaxy Paint System. Color achieved in all designs by utilizing Hörmann Galaxy Paint System.

Dark colors with light reflective value of 10 or lower, require additional strutting.

Galaxy Paint System

Hörmann's exclusive Galaxy Paint System is available to further customize your new Taurus 4250 door with 28 semi-custom colors unlimited color matching or capabilities.



With Hörmann Galaxy Paint System, you will not only be confident that you have purchased the highest

quality and safest garage door for your home but one that will match the color of its exterior with a factory finish that will last.

Specifications

Series	Taurus 4250
Steel Thickness	25 ga. (Flush 24 ga.)
Section Thickness	1¾ in.
R - Value	16.1
Polyurethane Core Insulation	Standard
Panel Designs	
Traditional	Standard
Ranch	Standard
Flush	Optional
Ribbed	Standard
Available Colors	
White	Standard
Sandstone	Standard
Almond	Standard
Brown	Standard

Standard Warranty

Sections	Limited Lifetime
Hardware	7 years
Extension Springs	3 years
Torsion Springs	7 years


Extreme Package Warranty

Sections	
Hardware	Limited Lifetime
Torsion Springs	

Please call us at 1-877-OK-HORMANN (1-877-654-6762) for more details.

AVAILABLE FROM:

Select your favorite window design



Stainless Steel Accent Windows

Silent Drive.

The advanced technology in SilentDrive® garage door openers provide:

- Ultra quiet performance
- Unique safety features
- Maximum convenience

Call us 1 877 OK HORMANN (1-877-654-6762)

Hörmann LLC, 5050 Baseline Road, Montgomery, Illinois 60538 Phone: 630-859-3000 Fax: 630-859-8122 Email: info@hormann.us www.hormann.us





